Telescopic Boom Lifts ANSI A92.20, CSA B354.6

Genie® S®-85 XC™

Specifications

Models	S-85 XC	
Measurements	US	Metric
Working height max.(1)	91 ft	27.91 m
Platform height max.	85 ft	25.91 m
Horizontal reach max.	74 ft 6 in	22.71 m
Below ground reach	8 ft 8 in	2.64 m
Platform length (8 ft/6 ft)	3 ft/2 ft 6 in	0.91 m/0.76 m
B Platform width (8 ft/6 ft)	8 ft/6 ft	2.44 m/1.83 m
• Height - stowed	9 ft 2 in	2.80 m
D Length - stowed	40 ft 7 in	12.37 m
Length - storage/transport (jib tucked under)	33 ft 8 in	10.25 m
3 Width	8 ft 2 in	2.49 m
• Wheelbase	9 ft 4 in	2.85 m
G Ground clearance - center	15.8 in	0.40 m
Height under counterweight	3 ft 9 in	1.14 m

Productivity

Troudoutitity		
Lift capacity max unrestricted	660 lb	300 kg
Lift capacity max restricted	1,000 lb	454 kg
Number of Platform Occupants (restricted/unrestricted)	3/	/2
Platform rotation	160°	
Jib length	5 ft	1.52 m
Vertical jib rotation (up/down)	133°	
Turntable rotation	360°	
Turntable tailswing	5 ft 3 in	1.60 m
Drive speed - stowed	3.0 mph	4.8 km/h
Drive speed - raised	0.5 mph	0.2 m/s
Gradeability - stowed ⁽²⁾	45%	
Tilt sensor activation (front to back/side to side)	7°/5°	
Turning radius - inside/outside	12 ft/21 ft 6 in	3.66 m/6.55 m
Tires	18-	625

Power

Power	Diesel	
Hydraulic tank capacity	40 gal	150 L
Fuel tank capacity	35 gal	132L


Weight(3) and Floor Loading(4)

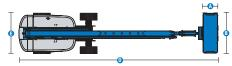
Weight	39,500 lb	17,917 kg
Tire contact pressure	130 psi	896 kPa
Occupied floor pressure	395 psf	18.9 kPa

Sound and Vibration Levels

Sound Pressure level (ground workstation)	85 dBA
Sound Pressure level (platform workstation)	78 dBA
Vibrations	< 2.5 m/s ²

Range of motion S-85 XC







⁽⁴⁾ Floor loading information is approximate and may vary depending on options and machine configurations. It should be used only with adequate safety factors.



⁽¹⁾ The metric equivalent of working height adds 2 m to platform height. The imperial equivalent adds 6ft to platform height.

⁽²⁾ Gradeability applies to driving on slopes and may vary depending on options and machine configurations. See operator's manual for details regarding slope ratings.(3) Weight refers to standard configuration and may vary depending on options and/or country standards.

Telescopic Boom Lifts ANSI A92.20, CSA B354.6

Genie® S®-85 XC™

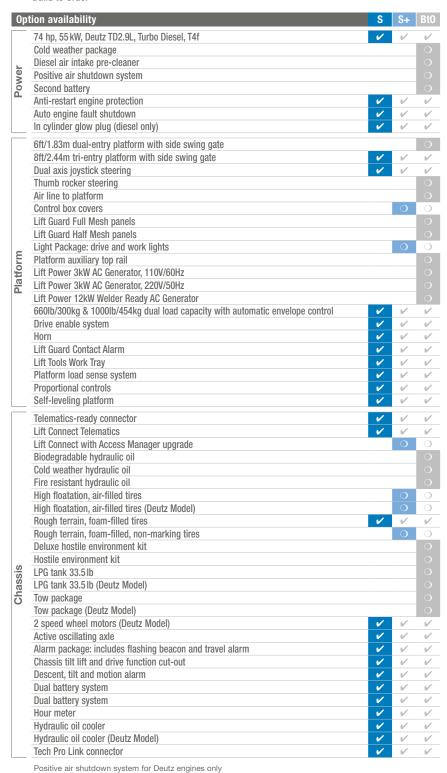
SKU: Standard Model

• **\$85XC001AF0003:** S-85 XC, 4WD

• \$85XC001AF0006: S-85 XC, Lift Power 3kW, 4WD

• S85XC001AF0002: S-85 XC, Lift Power 12kW Welder Ready, 4WD

* Build to Order



S Standard
S+ Standard +
■ Bt0 Build to Order
✓ Standard Features
O Options







Xtra Capacity

Rugged Terrainability

Lift Power



Genie Genuine Accessories(1)

- Lift Tools Productivity Tools
- Lift Connect Telematics
- Tech Pro Link Handheld Device

(1) More accessories available from Genie Genuine Parts.

Product specifications are subject to change without notice or obligation. Photographs and/or drawings herein are for illustrative purposes only. Refer to the appropriate Operator's Manual for instructions on proper equipment use. Failure to follow instructions in the Operator's Manual may result in serious injury or death. The only warranty applicable to our equipment is the standard written warranty applicable to the particular product and sale and we make no other warranty, express or implied. Products and services listed may be trademarks, service marks or trade names of Terex Corporation and/or their subsidiaries in the USA and many other countries. Terex, Genie, Quality By Design, Xtra Capacity, Lift Power, Lift Guard, Lift Tools, Lift Connect and Tech Pro Link are registered trademarks of Terex Corporation or its subsidiaries.

04/25



